



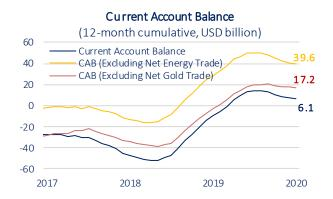
# Foreign trade deficit increased by 72% yoy in February.

According to TURKSTAT, the volume of exports increased by 2.3% yoy and reached 14.7 billion USD in February, while imports rose by 9.8% yoy to 17.6 billion USD. Thus, the foreign trade deficit widened by 72% yoy and reached 3 billion USD. During January-February 2020, exports and imports expanded by 4.1% yoy and by 14.3% yoy, respectively. The import coverage ratio, which was 87.5% in January-February 2019, declined to 79.7% in the same period of this year.

#### In February current account gave 1.2 billion USD deficit.

In February, when the effects of the Covid-19 outbreak on Turkish economy have not been felt yet, the current account gave 1.2 billion USD deficit, in line with market expectations. In this period, relatively favorable course of economic activity reflected in the current account balance through foreign trade figures. Also the rise in nonmonetary gold imports played a role in the course of the current account balance in February.

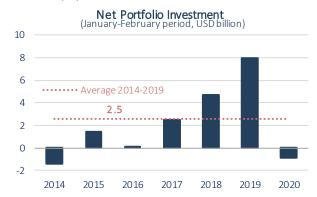
The 12-month cumulative current account balance, which has been posting surplus since May 2019, continued to decline in February and became 6.1 billion USD. Current account surplus excluding net gold trade decreased to 17.2 billion USD in this period.



#### FDI remained weak.

Capital inflows through foreign direct investment remained weak in February. Net foreign direct investment, which was 438 million USD in January, was realized as 309 million USD in February. Outflow posted in the equity capital investment in February exceeded 1 billion USD for the first time since June 2017 and led net direct investments to decline. On the other hand, real estate investments continued to support foreign direct investment.

In February, portfolio investment posted 382 million USD capital inflow. Government's bond issuance abroad, which was 4 billion USD, came to the fore in this development. In February, non-residents made net sales of 687 million USD in equity market and 1.8 billion USD in government domestic debt securities due to decline in risk appetite led by virus outbreak. In this period, banks made 497 million USD net repayment for the debt securities held abroad.



## Other investments posted 2.4 billion USD inflows.

In February, other investments posted 2.4 billion USD capital inflow. The decline in domestic banks' currency and deposits held abroad, which exceeds 3.2 billion USD, was the main driver of this development. In this period, nonresident banks' deposits held within domestic banks also increased approximately by 1 billion USD. While the

1

N	let	Cap	ital	F	ows	

	(million	USD)	Share in Financing (%)		
	Dec. 2019	Feb. 2020	Dec. 2019	Feb. 2020	
Current Account Balance	8,674	6,128	31.3	38.7	
Total Net Foreign Capital Flows	10,900	-5,923	-	-	
-Direct Investment	5,593	5,447	20.2	34.4	
-Portfolio Investment	-1,246	-10,007	-	-	
-Other Investment	195	4,245	0.7	26.8	
-Other	34	-3	0.1 -		
Net Errors and Omissions	6,324	-5,605	22.8	-	
Reserves(1)	6,926	-205	25.0	-	

Note: The numbers may not addup total due to rounding.

Source: Datastream, Turkstat, CBRT

13.04.2020

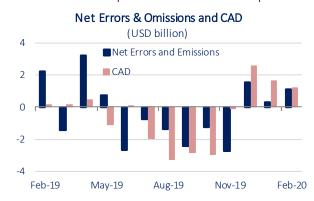
<sup>(1)</sup> (-) sign indicates an increase in reserves, while (+) sign indicates decrease.



short and long-term debt of banking sector decreased in February, short-term debt of other sectors' posted a limited increase of 21 million USD despite the decrease in their long-term debts. However, other sectors, similar to banks, made net loan repayment in this period. In February, 12-month cumulative long-term debt rollover ratios became 73% in banking sector and 90% in other sectors.

### Reserves increased by 3 billion USD in February.

CBRT reserves, which declined rapidly in January, increased by 3 billion USD in February. In this period, net errors and omissions posted 1.1 billion USD capital inflow.



Thus, 1.4 billion USD of the total current account deficit of 2.8 billion USD in the first two months of the year was financed by net errors and omissions.

# Expectations...

According to the preliminary data released by the Ministry of Commerce, the coronavirus outbreak led the exports to decline by 17.8% in March, and the foreign trade deficit to expand rapidly by 181.8%. We estimate that the uncertainties created by the epidemic on a global scale will continue to put pressure on foreign trade and tourism revenues in the coming period. On the other hand, we think that decline in oil prices and the slowdown in domestic demand will limit the expansion in the foreign trade deficit and current account deficit by suppressing the increase in imports. On the financing side, it is understood that a fluctuating trend will prevail especially in portfolio investments in the following months in parallel with the financial markets.

Balance of Payments (million USD)								
	February	January-February		%	12-month			
Comment Assessment Balance	2020	2019	2020		Cumulative			
Current Account Balance	-1230	-297	-2,843	857.2	6,128			
Foreign Trade Balance	-1901	-1,980	-5,201	162.7	-19,856			
Services Balance	1492	2,781	3,350	20.5	37,423			
Travel (net)	855 -729	1,802	1,955	8.5	25,872			
Primary Income Secondary Income	-729 -92	-1,140 42	-1,062 70	-6.8 66.7	-12,441 1,002			
Capital Account	-92 <b>-2</b>	27	-10	00.7	-3			
Financial Account	-108	-145	-1,407	870.3	520			
Direct Investments (net)	-309	-1.229	-1,407	-11.9	-5.447			
Portfolio Investments (net)	-382	-7,921	840	-11.9	10,007			
Net Acquisition of Financial Asset		-132	1.194	_	5.980			
Net Incurrence of Liabilities	1001	7,789	354	-95.5	-4,027			
Equity Securities	-687	1.436	-1.020	-	-2,050			
Debt Securities	1688	6,353	1,374	-78.4	-1,977			
Other Investments (net)	-2417	2,820	-1.230	-	-4.245			
Currency and Deposits	-4107	2,167	-4.579	_	-9.948			
Net Acquisition of Financial Ass	-2894	4,141	-826	-	4,152			
Net Incurrence of Liabilities	1213	1,974	3,753	90.1	14,100			
Central Bank	-4	-14	-3	-78.6	2,506			
Banks	1217	1,988	3,756	88.9	11,594			
Foreign Banks	986	1,504	3,179	111.4	7,903			
Foreign Exchange	425	118	1,069	805.9	6,746			
Turkish Lira	561	1,386	2,110	52.2	1,157			
Non-residents	231	484	577	19.2	3,691			
Loans	509	3,452	2,235	-35.3	15,151			
Net Acquisition of Financial Ass		-2	-118	-	252			
Net Incurrence of Liabilities	-633	-3,454	-2,353	-31.9	-14,899			
Banking Sector	-298	-2,412	-1,801	-25.3	-10,719			
Non-bank Sectors	-373	-1,010	-594	-41.2	-3,278			
Trade Credit and Advances	1184	-2,794	1,107	-	-9,500			
Other Assets and Liabilities	-3	-5	7	-	52			
Reserve Assets (net) Net Errors and Omissions	3000 <b>1124</b>	6,185 <b>125</b>	66 <b>1,446</b>	-98.9 <b>1,056.8</b>	205 <b>-5,605</b>			

Source: Datastream, Ministry of Trade, CBRT

13.04.2020 2

## **Economic Research Division**

İzlem Erdemİlker ŞahinChief EconomistEconomistizlem.erdem@isbank.com.trilker.sahin@isbank.com.tr

Alper Gürler Gamze Can
Unit Manager Economist
alper.gurler@isbank.com.tr gamze.can@isbank.com.tr

Dilek Sarsın Kaya Asst.Manager dilek.kaya@isbank.com.tr

Our reports are available on our website <a href="https://research.isbank.com.tr">https://research.isbank.com.tr</a>

### **LEGAL NOTICE**

This report has been prepared by Türkiye İş Bankası A.Ş. economists and analysts by using the information from publicly available sources believed to be reliable, solely for information purposes; and they are not intended to be construed as an offer or solicitation for the purchase or sale of any financial instrument or the provision of an offer to provide investment services. The views, opinions and analyses expressed do not represent the official standing of Türkiye İş Bankası A.Ş. and are personal views and opinions of the analysts and economists who prepare the report. No representation or warranty, express or implied, is made as to the accuracy or completeness of the information contained in this report. All information contained in this report is subject to change without notice, Türkiye İş Bankası A,Ş, accepts no liability whatsoever for any direct or consequential loss arising from any use of this report or its contents.

This report is copyright-protected. Reproducing, publishing and/or distributing this report in whole or in part is therefore prohibited. All rights reserved.

13.04.2020

3